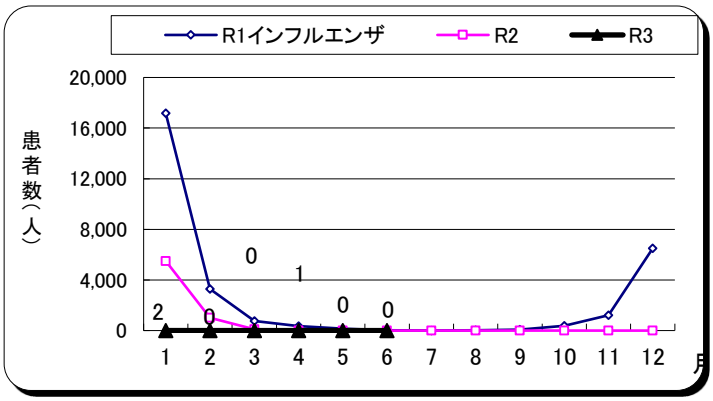
R1インフルエンザ
R2
R3
患者数（人）
20,000
16,000
12,000
8,000
4,000
0
2
0
0
1
0
0
1 2 3 4 5 6 7 8 9 10 11 12 月

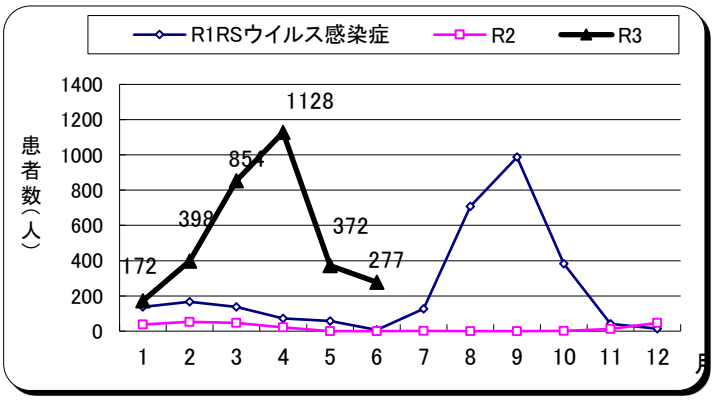
R1RSウイルス感染症
R2
R3
患者数（人）
1400
1200
1000
800
600
400
200
0
172
398
854
1128
372
277
1 2 3 4 5 6 7 8 9 10 11 12 月

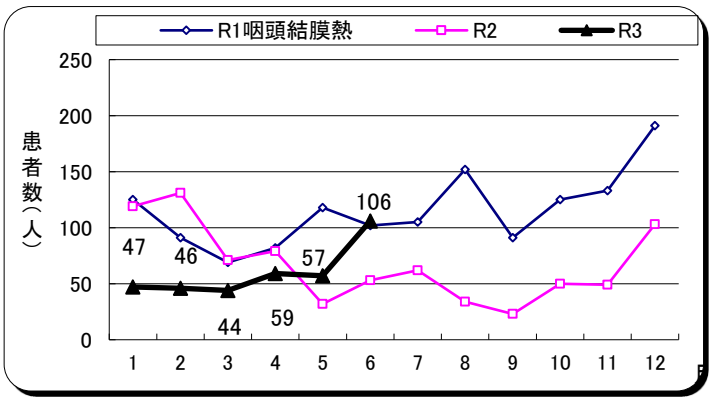
R1咽頭結膜熱
R2
R3
患者数（人）
250
200
150
100
50
0
47
46
44
59
57
106
1 2 3 4 5 6 7 8 9 10 11 12 月

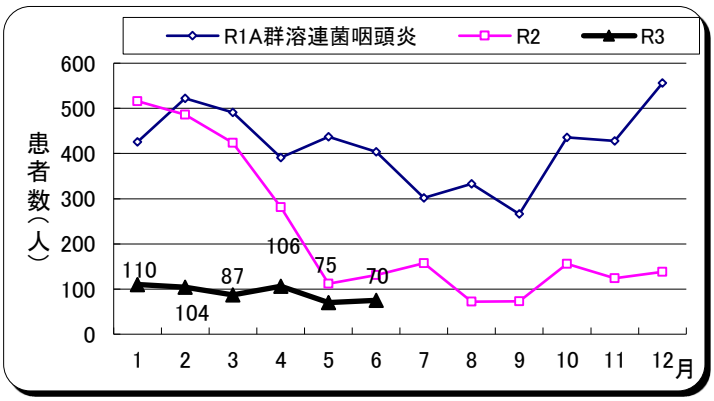
R1A群溶連菌咽頭炎
R2
R3
患者数（人）
600
500
400
300
200
100
0
110
104
87
106
75
70
1 2 3 4 5 6 7 8 9 10 11 12 月

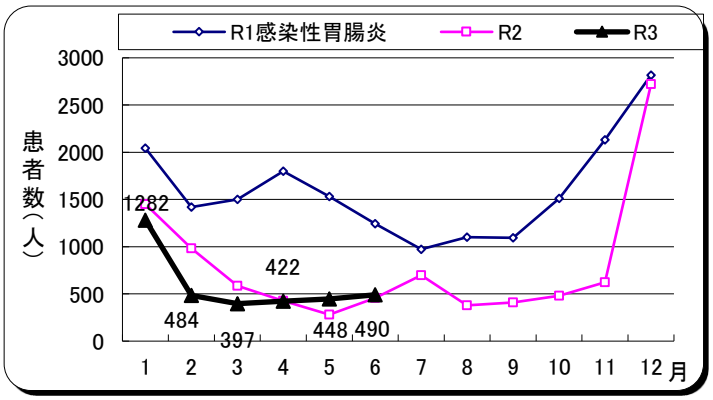
R1感染性胃腸炎
R2
R3
患者数（人）
3000
2500
2000
1500
1000
500
0
1282
484
397
422
448
490
1 2 3 4 5 6 7 8 9 10 11 12 月

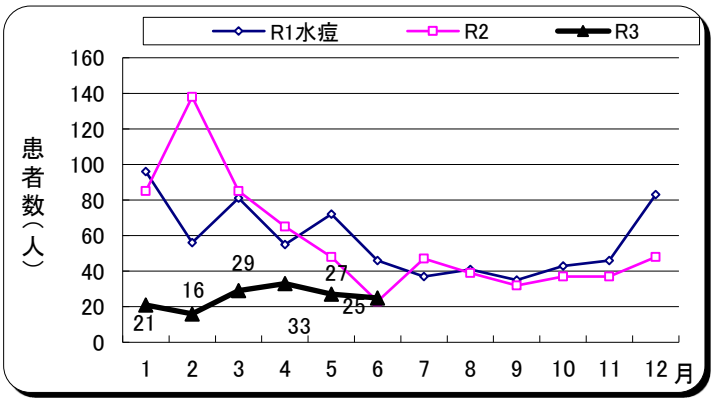
R1水痘
R2
R3
患者数（人）
160
140
120
100
80
60
40
20
0
21
16
29
33
27
25
1 2 3 4 5 6 7 8 9 10 11 12 月

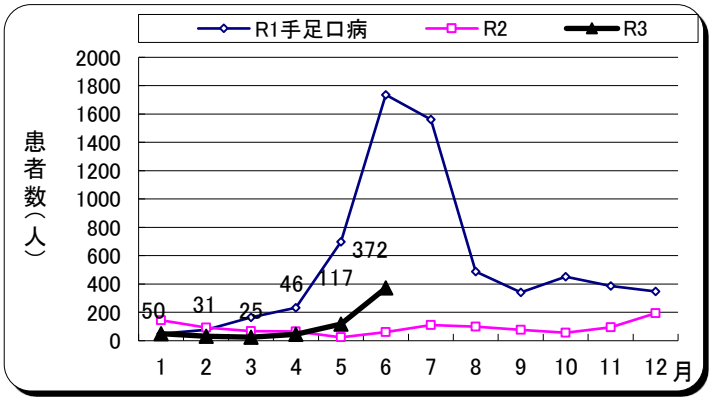
R1手足口病
R2
R3
患者数（人）
2000
1800
1600
1400
1200
1000
800
600
400
200
0
50
31
25
46
117
372
1 2 3 4 5 6 7 8 9 10 11 12 月

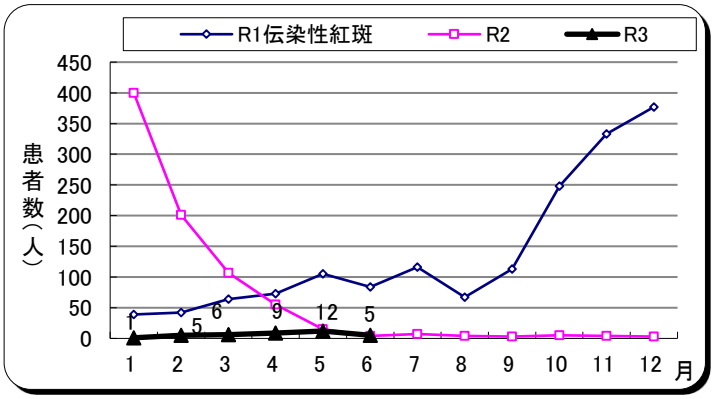
R1伝染性紅斑
R2
R3
患者数（人）
450
400
350
300
250
200
150
100
50
0
1
5
6
9
12
5
1 2 3 4 5 6 7 8 9 10 11 12 月

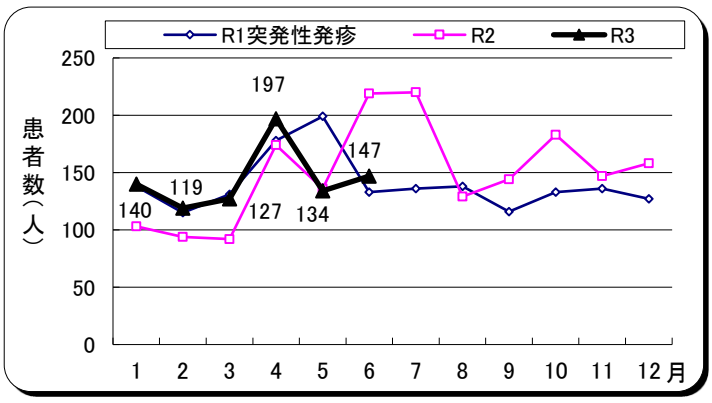
R1突発性発疹
R2
R3
患者数（人）
250
200
150
100
50
0
140
119
127
197
134
147
1 2 3 4 5 6 7 8 9 10 11 12 月

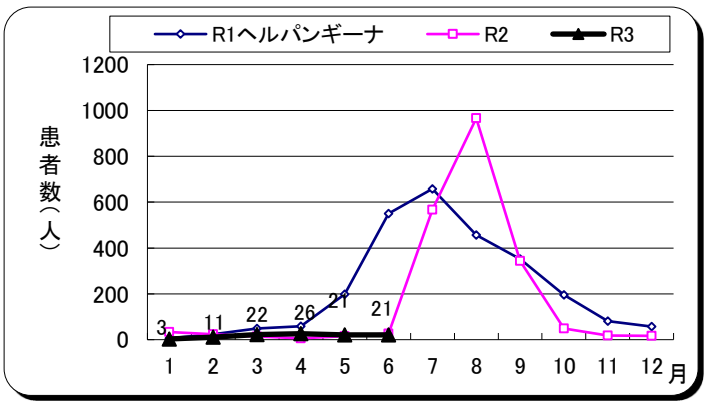
R1ヘルパンギーナ
R2
R3
患者数（人）
1200
1000
800
600
400
200
0
3
11
22
26
21
21
1 2 3 4 5 6 7 8 9 10 11 12 月

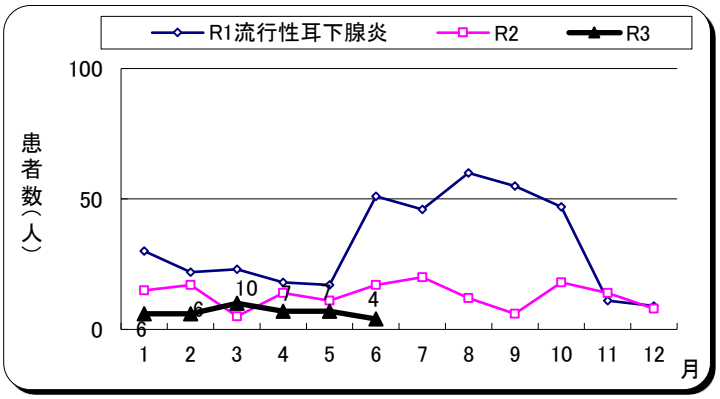
R1流行性耳下腺炎
R2
R3
患者数（人）
月

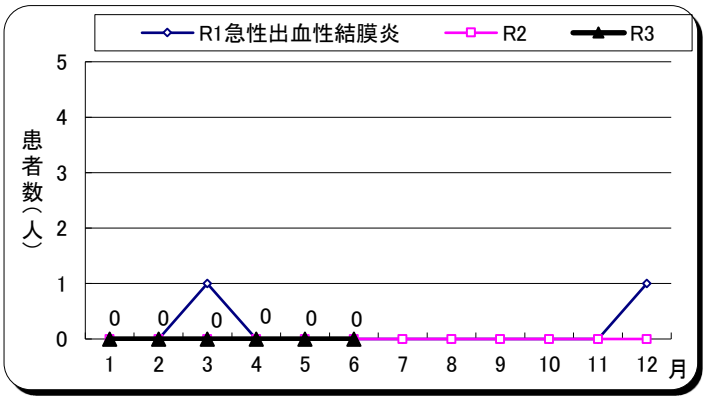
R1急性出血性結膜炎
R2
R3
患者数（人）
月

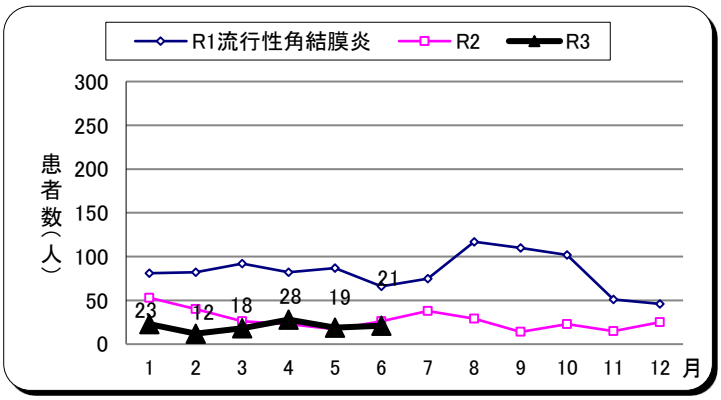
R1流行性角結膜炎
R2
R3
患者数（人）
月

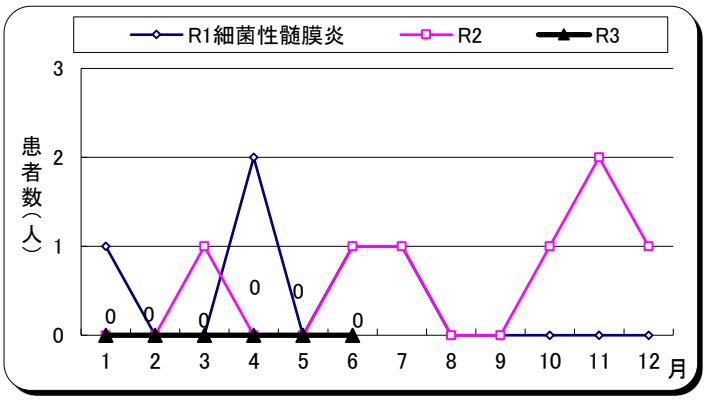
R1細菌性髄膜炎
R2
R3
患者数（人）
月

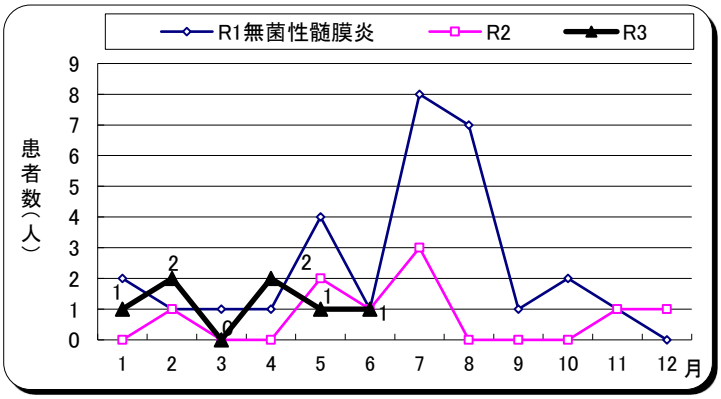
R1無菌性髄膜炎
R2
R3
患者数（人）
月

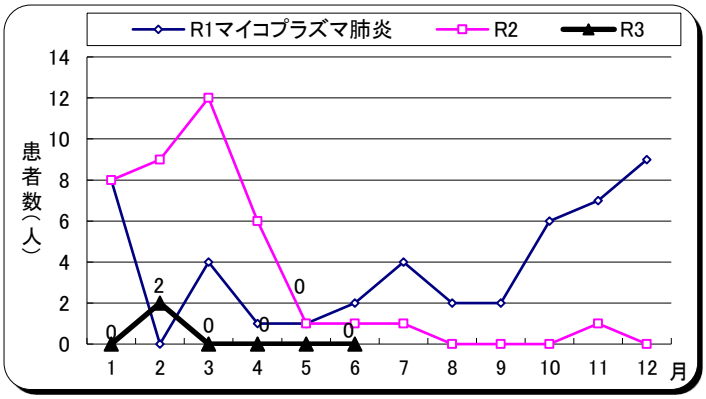
R1マイコプラズマ肺炎
R2
R3
患者数（人）
月

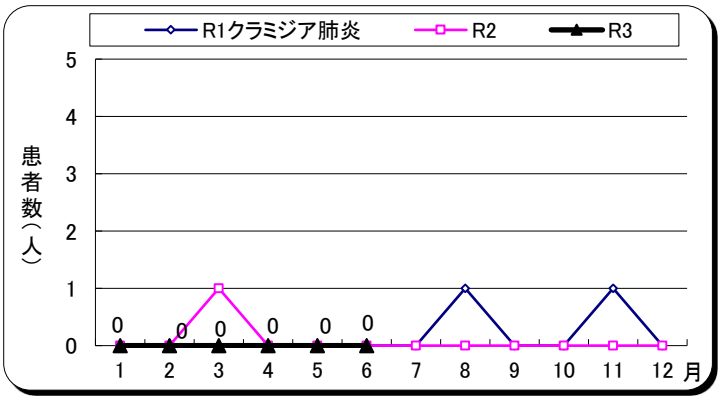
R1クラミジア肺炎
R2
R3
患者数（人）
月

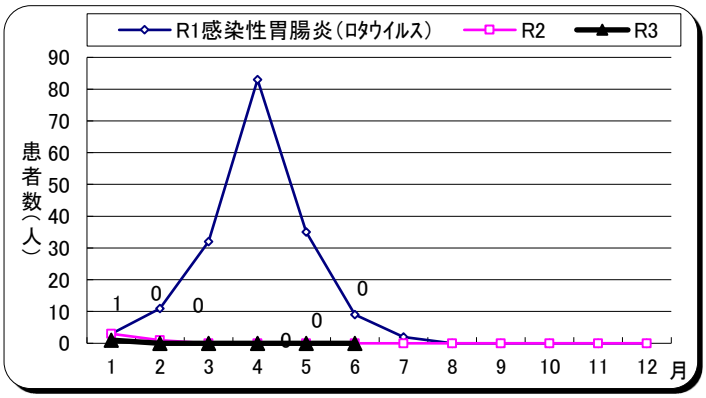
R1感染性胃腸炎（ﾛﾀｳｲﾙｽ）
R2
R3
患者数（人）
月

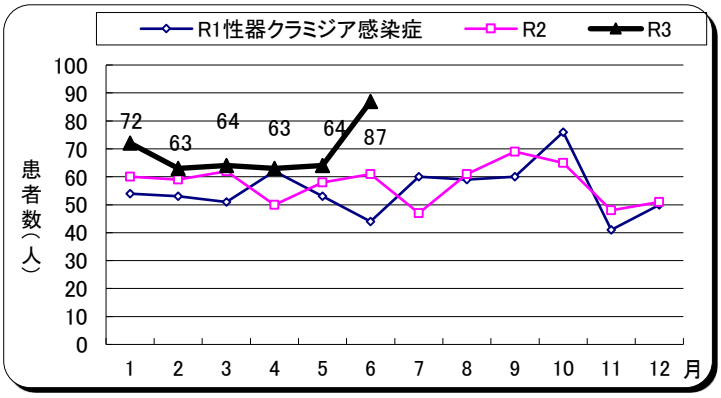
R1性器クラミジア感染症
R2
R3
患者数（人）
月

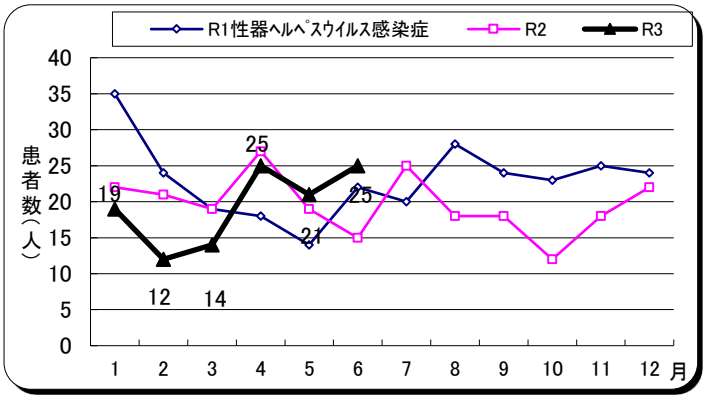
R1性器ﾍﾙﾍﾟｽｳｲﾙｽ感染症
R2
R3
患者数（人）
月

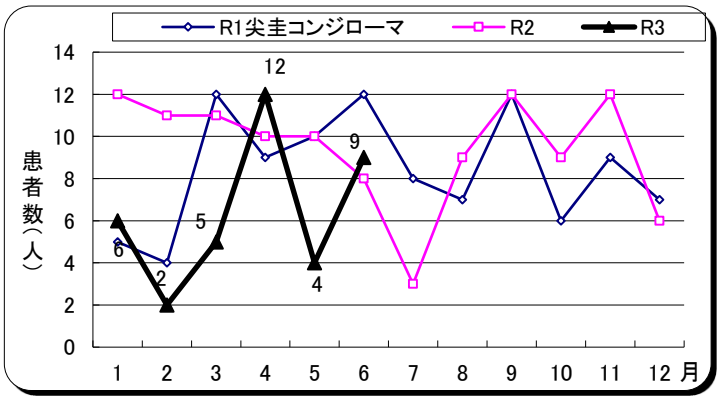
R1尖圭コンジローマ
R2
R3
患者数（人）
月

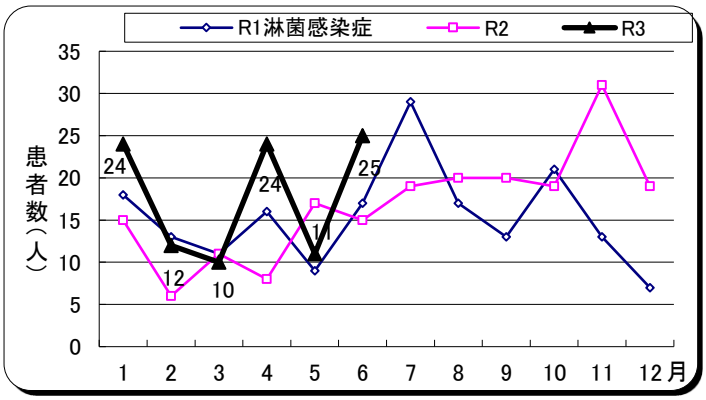
R1淋菌感染症
R2
R3
患者数（人）
月

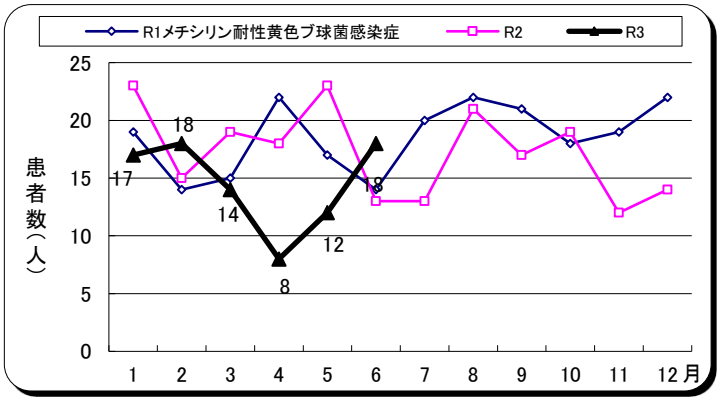
R1メチシリン耐性黄色ブ球菌感染症
R2
R3
患者数（人）
月

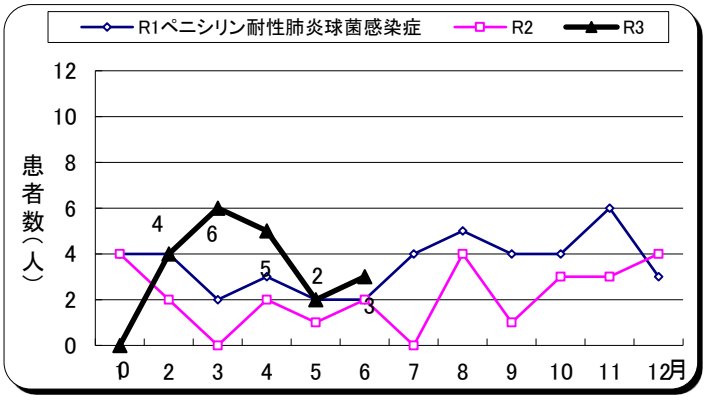
R1ペニシリン耐性肺炎球菌感染症
R2
R3
患者数（人）
月

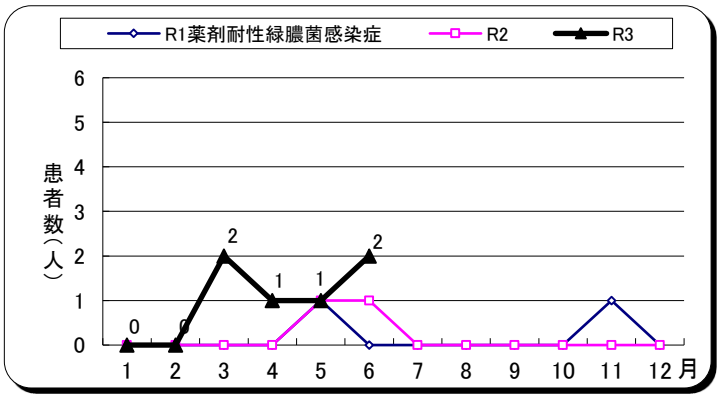
R1薬剤耐性緑膿菌感染症
R2
R3
患者数（人）
月