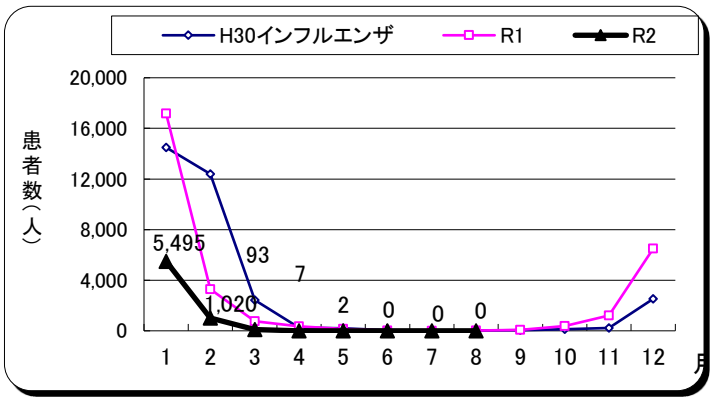
H30インフルエンザ
R1
R2
患者数（人）
20,000
16,000
12,000
8,000
4,000
0
5,495
1,020
93
7
2
0
0
0
1 2 3 4 5 6 7 8 9 10 11 12 月

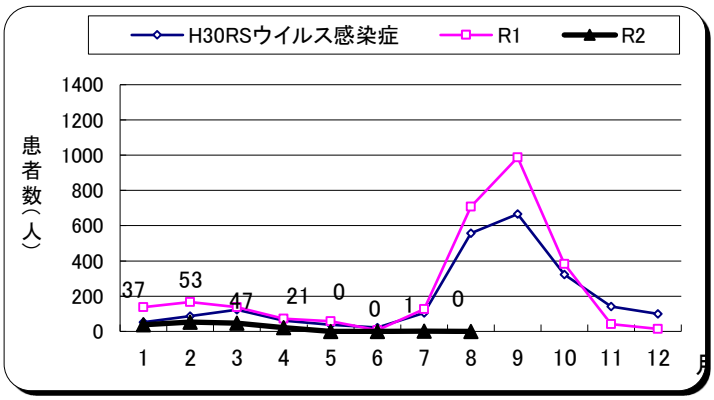
H30RSウイルス感染症
R1
R2
患者数（人）
1400
1200
1000
800
600
400
200
0
37
53
47
21
0
0
1
0
1 2 3 4 5 6 7 8 9 10 11 12 月

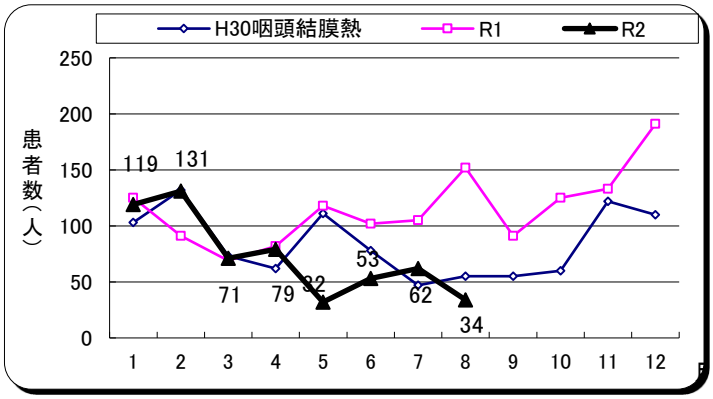
H30咽頭結膜熱
R1
R2
患者数（人）
250
200
150
100
50
0
119
131
71
79
82
53
62
34
1 2 3 4 5 6 7 8 9 10 11 12 月

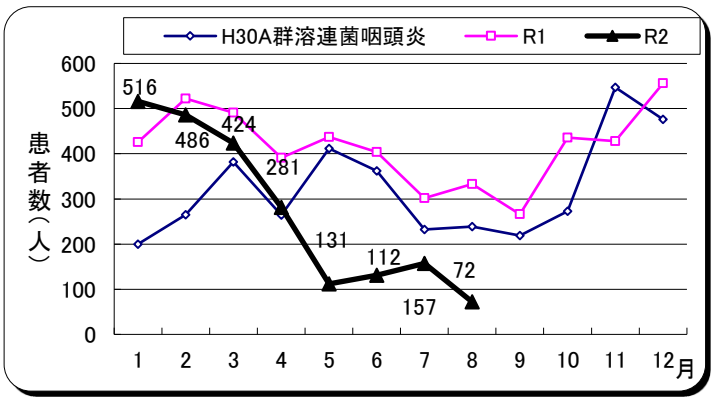
H30A群溶連菌咽頭炎
R1
R2
患者数（人）
600
500
400
300
200
100
0
516
486
424
281
131
112
157
72
1 2 3 4 5 6 7 8 9 10 11 12 月

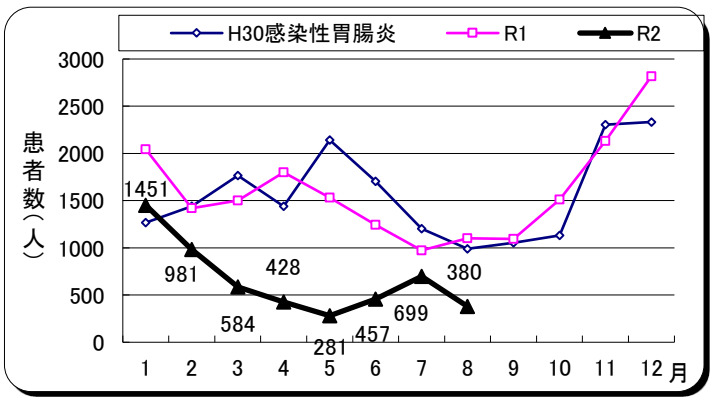
H30感染性胃腸炎
R1
R2
患者数（人）
3000
2500
2000
1500
1000
500
0
1451
981
584
428
281
457
699
380
1 2 3 4 5 6 7 8 9 10 11 12 月

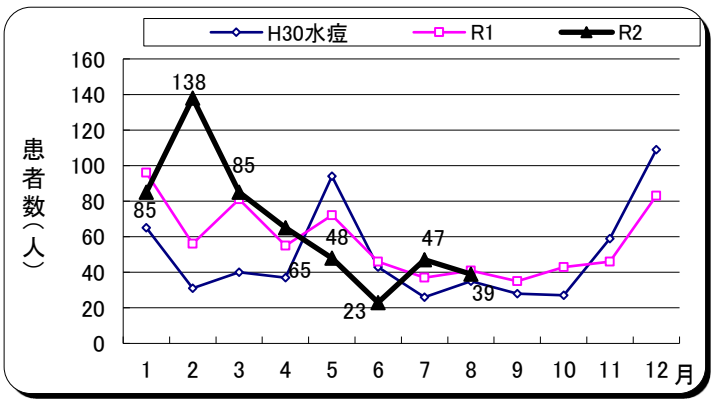
H30水痘
R1
R2
患者数（人）
160
140
120
100
80
60
40
20
0
85
138
85
65
48
23
47
39
1 2 3 4 5 6 7 8 9 10 11 12 月

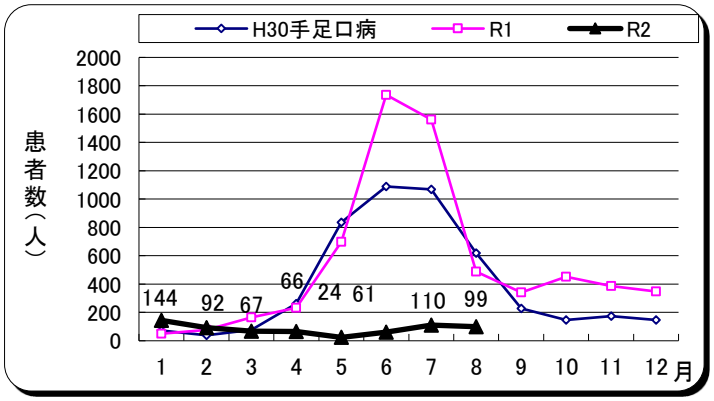
H30手足口病
R1
R2
患者数（人）
2000
1800
1600
1400
1200
1000
800
600
400
200
0
144
92
67
66
24
61
110
99
1 2 3 4 5 6 7 8 9 10 11 12 月

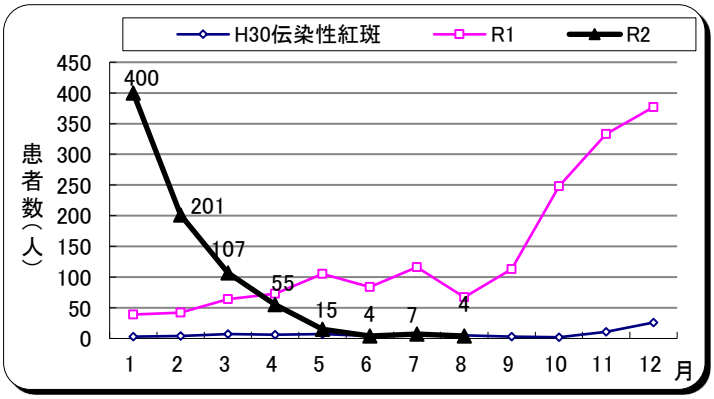
H30伝染性紅斑
R1
R2
患者数（人）
450
400
350
300
250
200
150
100
50
0
400
201
107
55
15
4
7
4
1 2 3 4 5 6 7 8 9 10 11 12 月

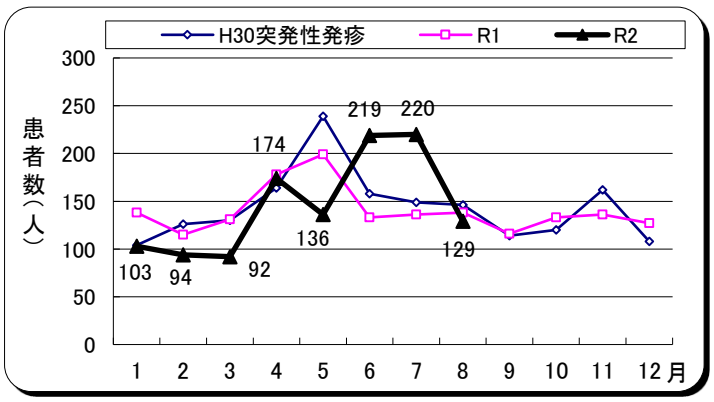
H30突発性発疹
R1
R2
患者数（人）
300
250
200
150
100
50
0
103
94
92
174
136
219
220
129
1 2 3 4 5 6 7 8 9 10 11 12 月

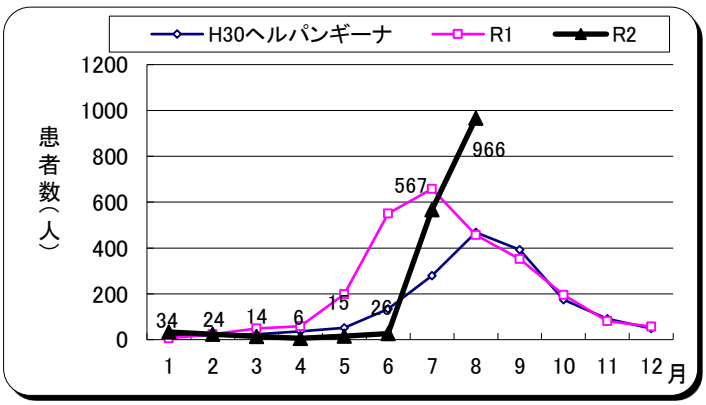
H30ヘルパンギーナ
R1
R2
患者数（人）
1200
1000
800
600
400
200
0
34
24
14
6
15
26
567
966
1 2 3 4 5 6 7 8 9 10 11 12 月

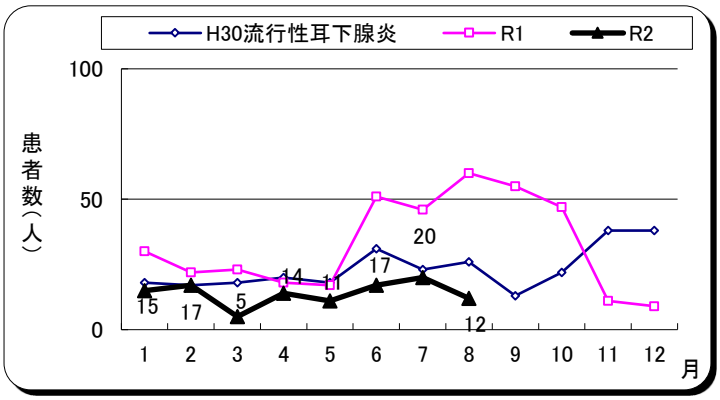
H30流行性耳下腺炎
R1
R2
患者数（人）
月

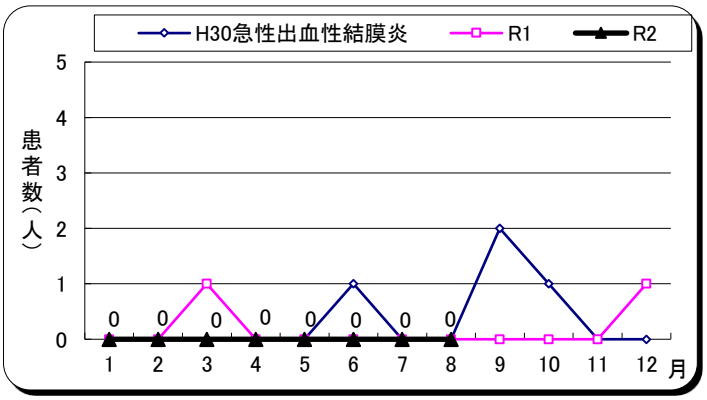
H30急性出血性結膜炎
R1
R2
患者数（人）
月

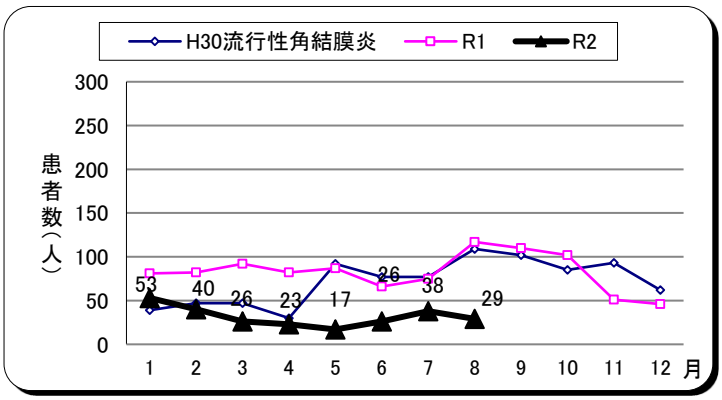
H30流行性角結膜炎
R1
R2
患者数（人）
月

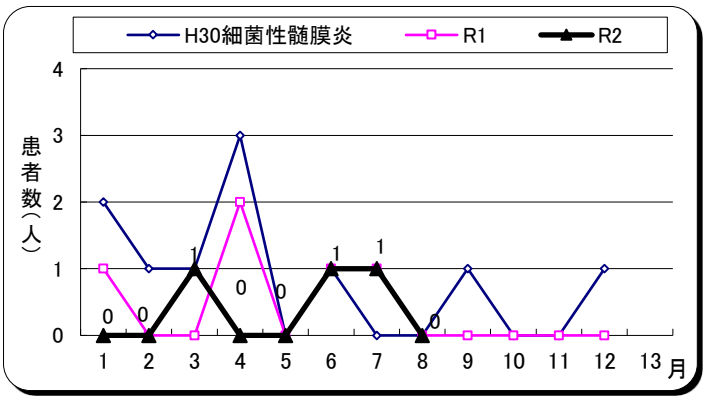
H30細菌性髄膜炎
R1
R2
患者数（人）
月

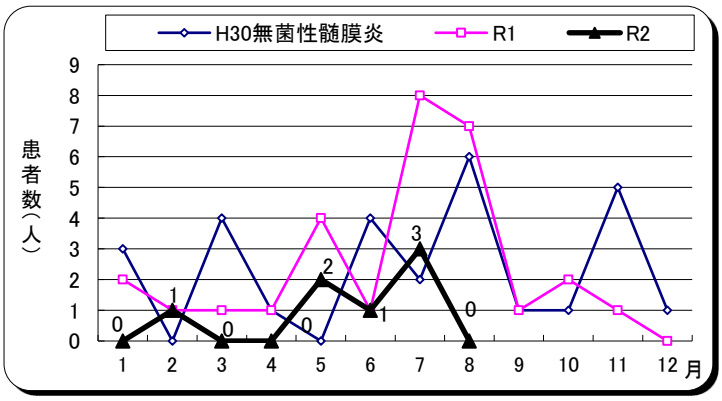
H30無菌性髄膜炎
R1
R2
患者数（人）
月

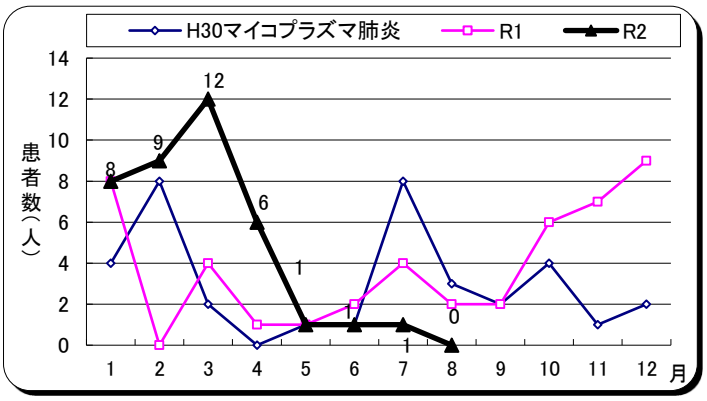
H30マイコプラズマ肺炎
R1
R2
患者数（人）
月

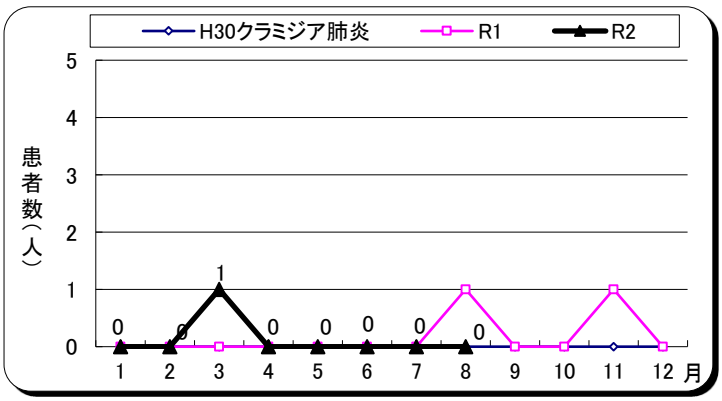
H30クラミジア肺炎
R1
R2
患者数（人）
月

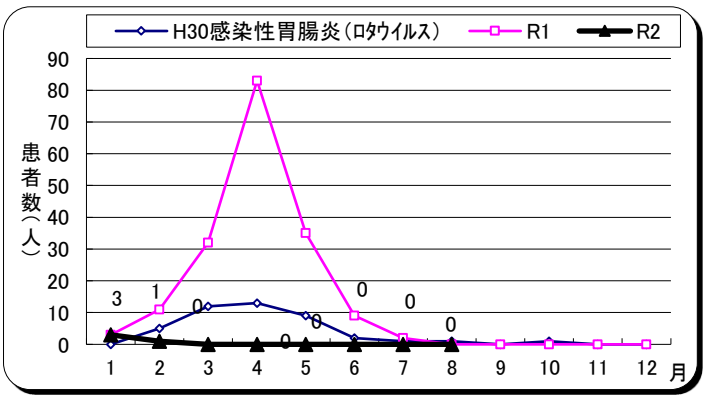
H30感染性胃腸炎（ﾛﾀｳｲﾙｽ）
R1
R2
患者数（人）
月

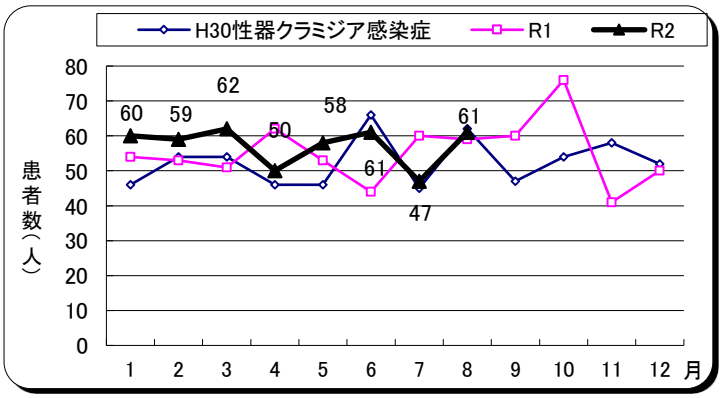
H30性器クラミジア感染症
R1
R2
患者数（人）
月

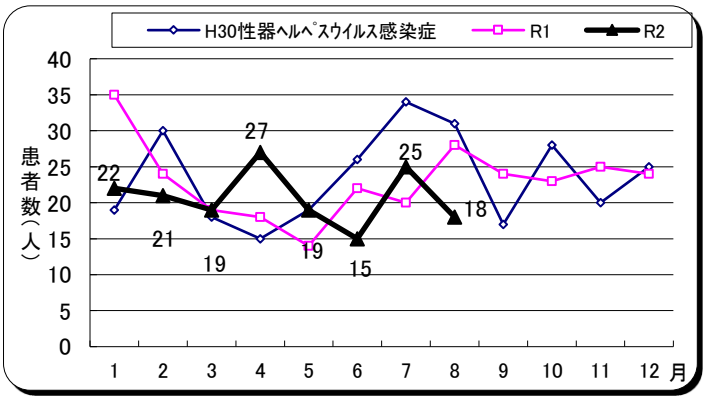
H30性器ﾍﾙﾍﾟｽｳｲﾙｽ感染症
R1
R2
患者数（人）
月

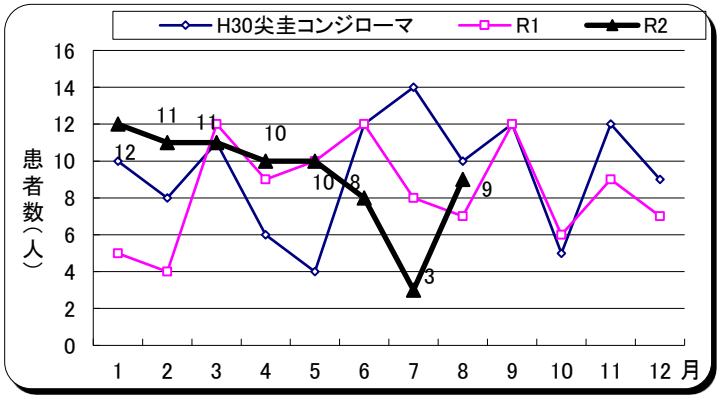
H30尖圭コンジローマ
R1
R2
患者数（人）
月

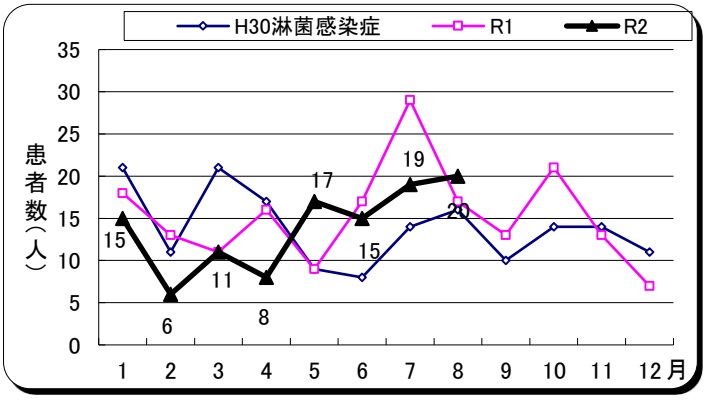
H30淋菌感染症
R1
R2
患者数（人）
月

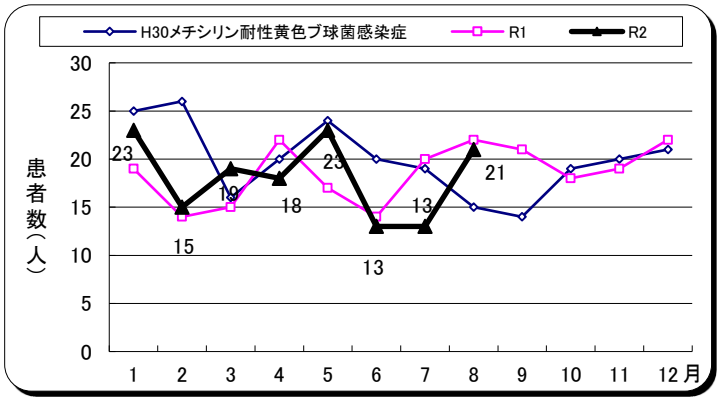
H30メチシリン耐性黄色ブ球菌感染症
R1
R2
患者数（人）
月

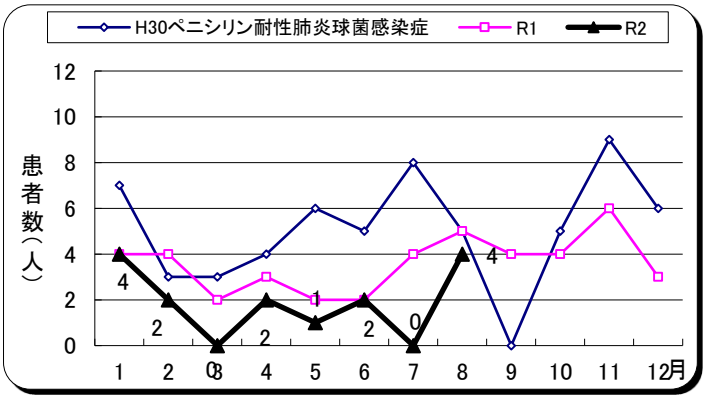
H30ペニシリン耐性肺炎球菌感染症
R1
R2
患者数（人）
月

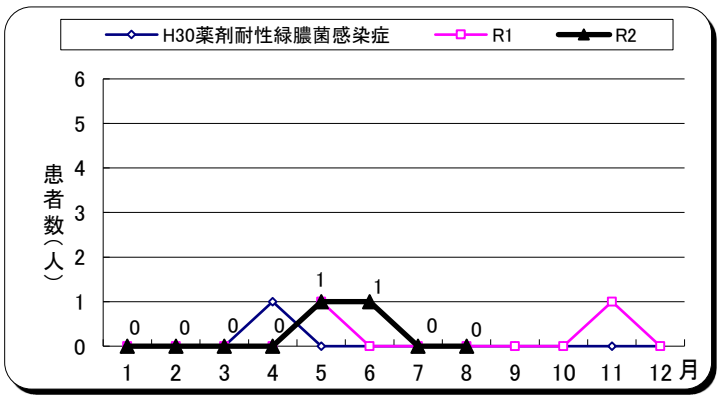
H30薬剤耐性緑膿菌感染症
R1
R2
患者数（人）
月